

UNITED ARAB EMIRATES MINISTRY OF EDUCATION



الإمارات العربية المتحدة وزارة التـربـيـة والـتعليـم

English EOT 1 Reading and Writing Examination

Grade 3

20 minutes

Sample

المهارة	المقدّر 1 Marker 1		المقدّر 2 Marker 2		الدرجة النهائية Final Mark	
Skill	الدرجة Mark	التوقيع Sign	الدرجة	التوقيع	بالأرقام In Figures	بالحروف In Words
القراءة			Mark	Sign		
Reading						
الكتابة						
Writing						
المراجع						
Moderator						
الاسم			التوقيع			
Name			Signature			

Part 1 Reading Exam tip(s)!

- 1. Read the instructions.
- 2. Read the **sentences**.
- 3. Look at the **pictures**.
- 4. Look at the **important words**.
- 5. Choose the correct answers by drawing a line.

Part 2 Reading Exam tip(s)!

- 1. Read the instructions.
- 2. Look at the **pictures**.
- 3. Read the **sentences**.
- 4. Look at the important words.
- 5. Circle <u>one</u> answer.

Read the sentences and match each sentence to a picture.

There is one picture you will not need to use.

There is one example.

Example: Sam has got a new jacket.

- 1. I can brush my hair.
- 2. Sara has got a blue book in her backpack
- 3. I never pack an umbrella.
- 4. I like taking photographs with my camera.
- 5. I feel hungry. Where's my lunchbox?



Complete the sentences. Circle the correct answers.

There is one example.

Example: I ______ go to the supermarket with my mum in the evening.



most

sometimes

- 6. The contents page is at the _____ of the book.
 - A. beginning
 - B. end
- 7. Where _____ you live?
 - A. are
 - B. do

8. They're _____ the left.

- A. on
- B. in

9. _____ birds can fly.

- A. Some
- B. Most

10. When I was one, I ______ speak English.

- A. shouldn't
- B. couldn't

/5

Part 1 Writing Exam tip(s)!

- 1. Read the instructions.
- 2. Look at the **pictures**.
- 3. Think of the correct letters/spelling.
- 4. Write **small** alphabet letters in the gaps.
- 5. Write the letters carefully:

<u>s</u>

<u>S</u>


Part 2 Writing Exam tip(s)!

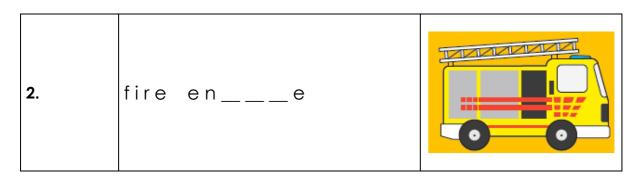
- 1. Read the instructions.
- 2. Look at the **pictures**.
- 3. Read the **sentences**.
- 4. Think of the **correct letters/spelling** of the words.
- 5. Write **small** alphabet letters in the gaps.
- 6. Write the letters carefully:
 - <u>≥</u> <u>×</u>


Look at the pictures. Write the missing letters.

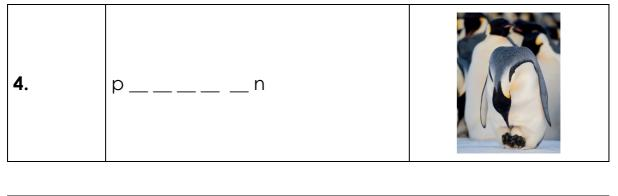
There is one example.

Example	c <u>hair</u>	
---------	---------------	--











/5

Complete the sentences by writing the missing words.

There is one example.

Example	I'm not a firefighter, I'm a <u>teacher</u> .	$\frac{1}{2}$
---------	---	---------------

6. She has hairbrush in her backpack.	a pink	
---	--------	--

7. There are three young in the picture.	
--	--

8.	Ostriches can run, they can't fly.	The shew
----	---------------------------------------	----------